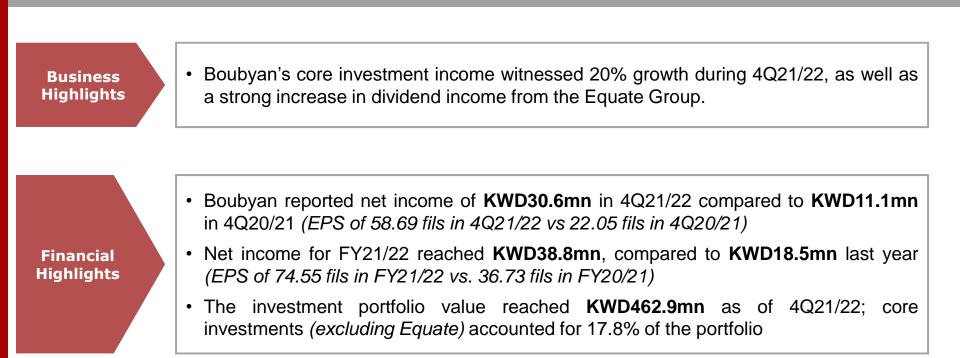


### Boubyan Petrochemical Company Investor Update – April 30<sup>th</sup>, 2022 results



## Boubyan Petrochemical Company – 4Q21/22 results





فروعة التعليمية القابضة Educational Holding Group



شركة إياس لللمليم الأكاديماي و اللقناي Eyas for Higher & Technical Education







مختبرات البرج الطبية Al Borg Medical Laboratories



## Core Investments Updates (1/2)

المجموعة التعليمية القابضة Educational Holding Group

- In 2Q21/22, EDU *(excluding Eyas)* reported a net income of KWD1.22mn, compared to KWD1.02mn during the same quarter last year.
- The increase in net income during the quarter was a result of an increase in tuition fees, as schools returned to on-campus learning.



- EYAS achieved a net income of KWD0.97mn during 2Q21/22, down from KWD2.65mn during the same quarter last year.
- The decrease in profits was mainly driven by a decline in tuition revenues, as a result of a reduction in student enrollments from the Private University Council.



 Nafais reported net income of KWD3.2mn during 4Q21, compared to KWD3.1mn during the same quarter last year. The Company closed its financial year with a strong quarter, as it witnessed strong growth in medical revenues.

## Core Investments Updates (2/2)



 Al Borg reported net profit of SAR34.9mn for 1Q22, compared to SAR51.1mn in 1Q21. The Company launched an aggressive expansion plan during the quarter, which led to an increase in staff and advertisement costs. The positive financial impact of this expansion plan will likely be reflected in the upcoming quarters.



- AlKout reported net profit of KWD2.1mn in 1Q22, compared to KWD1.3mn in 1Q21.
- The strong growth during the quarter was driven by a surge in sales of Chlor Alkali, as prices of caustic soda increased during the quarter.

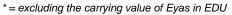


 Muna Noor reported a quarterly profit of OMR0.16mn during 4Q21/22, compared to profit of OMR0.19mn in 4Q20/21. The Company's focus for 2022/23 is to expand its sales regionally, as well as expanding its product line into new sectors.

#### Amounts in KWD, millions

EQUATE Group	Ownership	Carrying Value
EQUATE	9.0%	181.6
The Kuwait Olefins Company (TKOC)	9.0%	119.1
EQUATE Group Total		300.7

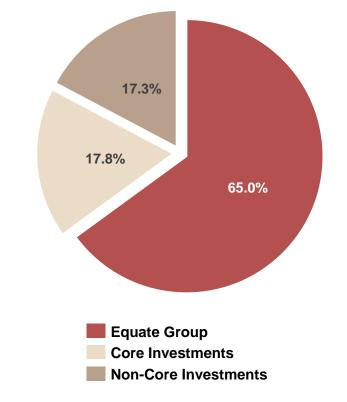
Core Investments	Ownership	Carrying Value
Al Kout	54.1%	21.2
EDU *	83.1%	17.1
EYAS	55.7%	16.9
NAFAIS	21.1%	10.0
Al Borg	25.1%	7.2
Muna Noor	100.0%	6.6
Awazel	20.8%	3.4
Total Core Investments		82.3



**Total Non-Core Investments** 

79.9

**Total Investment Portfolio** 



# Boubyan achieved a net income of KWD30.6mn in 4Q21/22 compared to KWD11.1mn in 4Q20/21

KWD, thousands		<b>EPS Contribution</b> ( <i>fils</i> )		
Income	4Q21/22	4Q20/21	4Q21/22	4Q20/21
EQUATE Group	30,245.4	9,668.3	58.00	19.17
Al Borg ML	1,239.4	844.3	2.38	1.67
EDU (excluding the results of Eyas)	1,014.2	875.0	1.94	1.73
Al-Kout	638.0	(1,077.8)	1.22	(2.14)
Nafais	627.6	733.3	1.20	1.45
Eyas	543.2	1,457.5	1.04	2.89
Muna Noor Group	(124.2)	155.3	(0.24)	0.31
Awazel	(236.2)	108.2	(0.45)	0.21
Total Core Investments Income	3,702.0	3,095.8	7.10	6.14
Total Non-Core Investments Income	1,116.8	1,013.0	2.14	2.01
Realised FVTPL gains - UACC	_	439.9	_	0.87
Realised FVTPL gains - Alpen Fund UK	_	331.6	-	0.66
Realised FVTPL gains - Others	- 25.1	551.0	0.05	-
Other Income		-	0.00	0.21
	163.3	156.3		0.31
Foreign Exchange Gain (Loss)	(6.0) <b>182.4</b>	36.1	(0.01) <b>0.35</b>	0.07
Total Other Income	102.4	963.9	0.35	1.91
Total Income	35,246.6	14,741.0	67.59	29.23
Expenses				
Finance Cost	(1,284.9)	(1,093.5)	(2.46)	(2.17)
G&A Expenses	(999.8)	(776.5)	(1.92)	(1.54)
Staff Expenses	(126.0)	(159.9)	(0.24)	(0.32)
Impairments	-	(697.7)	-	(1.38)
Changes in Fair Value of FVTPL Investments	(1,036.1)	(475.6)	(1.99)	(0.94)
Board & Govt. Fees/Taxes	(1,196.8)	(419.3)	(2.30)	(0.83)
Total Expenses	(4,643.6)	(3,622.4)	(8.91)	(7.18)
Net Income	30,603.0	11,118.6	58.69	22.05

#### Commentary

- Core investments income rose to KWD3.7mn in 4Q21/22 from KWD3.1mn during the same period last year
- Net income increased by 175% during the quarter to KWD30.6mn from KWD11.1mn in 4Q20/21, on the back of strong growth in income from the Equate Group and Core Investments.

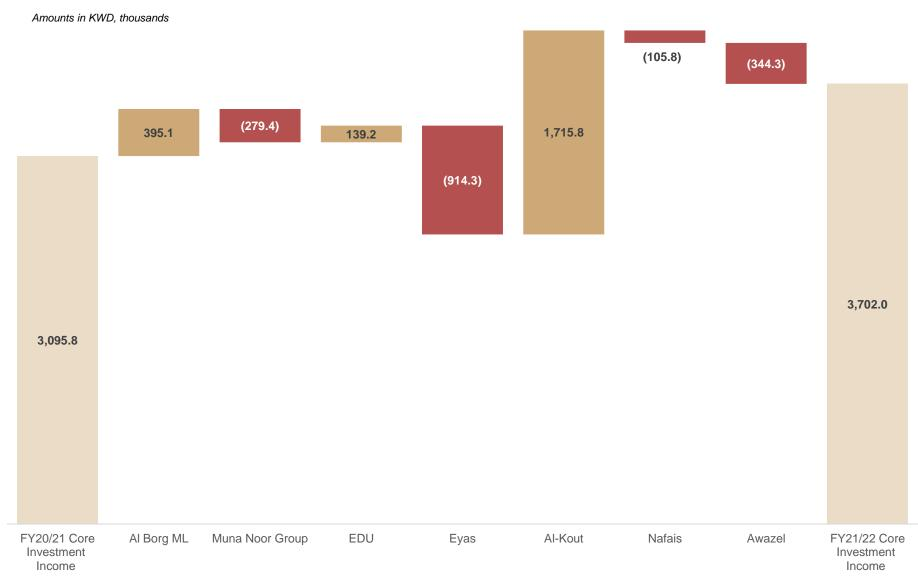
# Boubyan reported net income of KWD38.8mn in FY21/22 compared to KWD18.5mn in FY20/21

KWD, thousands			EPS Cont	ribution (fils)
Income	FY21/22	FY20/21	FY21/22	FY20/21
EQUATE Group	30,245.4	9,668.3	58.17	19.17
EDU (excluding the results of Eyas)	3,389.2	2,349.9	6.52	4.66
Al Kout	3,098.4	477.4	5.96	0.95
Eyas	2,868.6	4,669.0	5.52	9.26
Al Borg ML	2,669.2	3,171.7	5.13	6.29
Nafais	2,119.5	1,873.9	4.08	3.72
Awazel	(161.8)	166.7	(0.31)	0.33
Muna Noor Group	(557.4)	(817.0)	(1.07)	(1.62)
Total Core Investments Income	13,425.7	11,891.6	25.82	23.58
Total Non-Core Investments Income	1,506.7	1,351.6	2.90	2.68
Realised FVTPL gains - NIC shares	361.5	-	0.70	-
Realised FVTPL gains - UACC	890.7	439.9	1.71	0.87
Realised FVTPL gains - Arcapita Sunrise IV	-	151.9	-	0.30
Realised FVTPL gains - Abu Qir Fertilizers & Chem. Ind.	105.7	-	0.20	-
Realised FVTPL gains - Alpen Fund UK	-	331.6	-	0.66
Realised FVTPL gains - Others	37.1	-	0.07	-
Other Income	281.8	388.6	0.54	0.77
Foreign Exchange Gain (Loss)	2.1	(18.1)	0.00	(0.04)
Total Other Income	1,679.0	1,293.9	3.23	2.57
Total Income	46,856.8	24,205.4	90.12	47.99
Expenses				
Finance Cost	(4,493.8)	(4,925.7)	(8.64)	(9.77)
G&A Expenses	(1,486.5)	(1,495.8)	(2.86)	(2.97)
Staff Expenses	(510.7)	(556.0)	(0.98)	(1.10)
Impairments, net	703.8	2,458.8	1.35	4.87
Changes in Fair Value of FVTPL Investments	(913.1)	(641.2)	(1.76)	(1.27)
Board & Govt. Fees/Taxes	(1,395.6)	(519.7)	(2.68)	(1.03)
Total Expenses	(8,096.0)	(5,679.5)	(15.57)	(11.26)
Net Income	38,760.8	18,525.9	74.55	36.73

#### Commentary

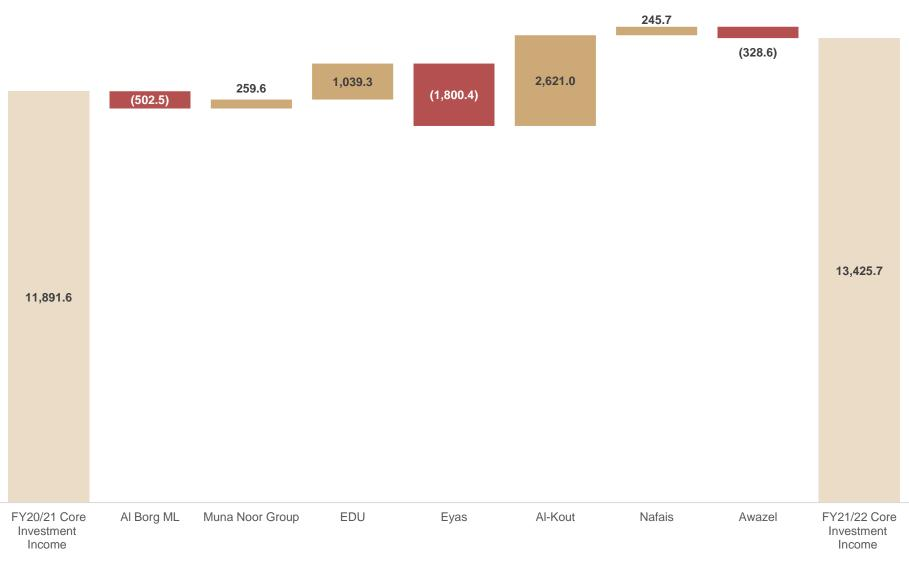
- Core investments income increased by 13% to reach KWD13.4mn in FY21/22, compared to KWD11.9mn last year
- Non-core investment income grew by 11% to reach KWD1.5mn this year, compared to KWD1.35mn last year
- Net income increased 109% during the year to KWD38.8mn from KWD18.5mn in FY20/21, as a result of strong growth in income from the Equate Group and Core Investments.

## Core Investment Income Reached KWD3.7m in 4Q21/22



## Core Investment Income Reached KWD13.4m in FY21/22

Amounts in KWD, thousands



Q&A

### Thank you

